Features

- Long 5 year warranty
- 2MOPP/250VAC
- Suitable for built in Class II applications

• Wide input voltage range (85-264VAC)

• Low leakage current (<75μA)

Regulated Converter

- 5000m operation
- Active power factor correction

Description

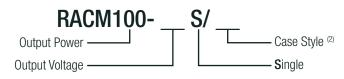
The RACM100 is a compact 3" x 2" high efficiency AC/DC power supply with 2xMOPP 3rd Ed. safety approval for medical applications. The range has now been extended to include open frame models (/OF suffix). Like the original enclosed versions, the RACM100/OF series are space-saving universal input voltage power supplies (85-264VAC), with 4kVAC isolation, PFC, no minimum load and can be used at ambient temperatures of between -25°C and +85°C. The 12V, 15V, 24V or 48V output voltages are fully protected and have tolerances of less than $\pm 0.2\%$ over the entire input voltage range and less than $\pm 0.5\%$ over the entire load range. The RACM100/OF series is certified to medical safety standard IEC/ES/EN-60601-1 3rd Edition and feature BF rated outputs with less than 75µA leakage current. It has a built-in Class B EMI filter and comes with a five year warranty.

Selection Guide						
Part Number	Input Voltage Range [VAC]	Output Voltage [VDC]	Output Current [A]	Input Power @ No Load [W]	Efficiency typ. [%]	Max. Capacitive Load ⁽¹⁾ [μF]
RACM100-12S (1)	85-264	12	8.34	0.3	91	6950
RACM100-15S (1)	85-264	15	6.67	0.3	92	4450
RACM100-24S (1)	85-264	24	4.17	0.3	92	1750
RACM100-48S (1)	85-264	48	2.09	0.3	91	430

Notes:

Note1: Max Cap Load is tested at minimum input and full resistive load

Model Numbering



Notes:

Note2: without suffix, standard enclosed case add suffix "/OF" for open frame style

Examples:

RACM100-12S RACM100-24S/OF = 12Vout, standard enclosed case= 24Vout, open frame style



RACM100

100 Watt Enclosed & 5 Open Frame Case Style Single Output

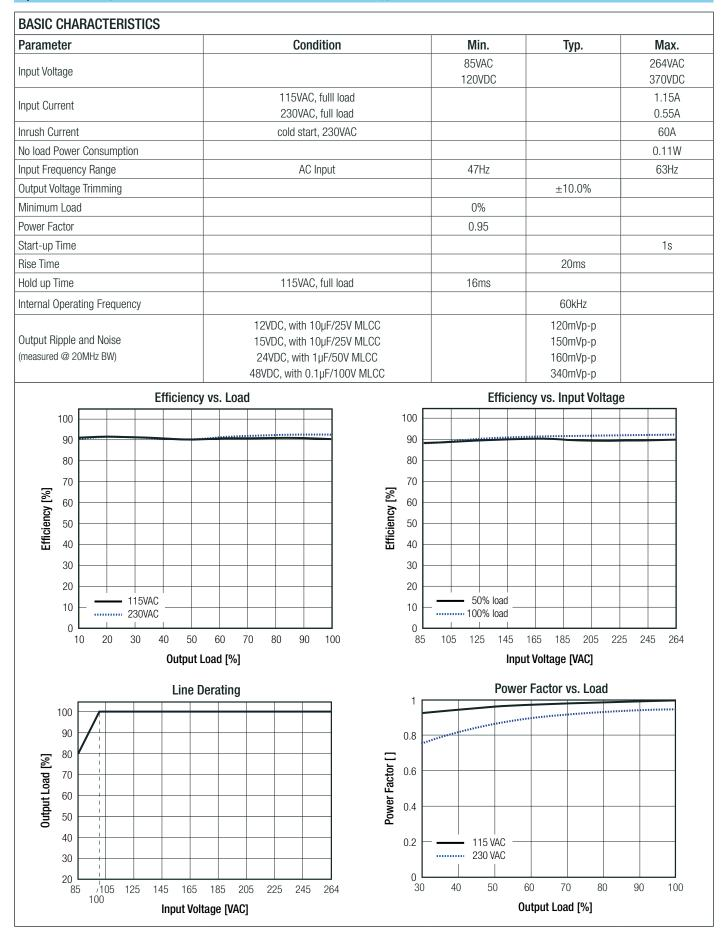


IEC/EN60601 certified ANSI/AAMI ES60601 certified EN55011 certified CISPR11 FCC Part 15

RECOM AC/DC Converter

RACM100 Series

Specifications (measured @ Ta= 25°C, 250VAC, full load and after warm-up)



RECOM AC/DC Converter

Series

RACM100

Specifications (measured @ Ta= 25°C, 250VAC, full load and after warm-up)

REGULATIONS		
Parameter	Condition	Value
Output Accuracy	230VAC, full load	±1.0%
Line Regulation	low line to high line, full load	±0.2%
Load Regulation	0% to 100% load 10% to 100% load	0.5% max. 0.4% max.
Transient Peak Deviation	load step from 50% - 75% change at 2.5A/µs	3.0% Vout max.
Transient Recovery Time	load step from 50% - 75% change at 2.5A/µs	500µs typ.

PROTECTIONS			
Parameter	Conc	lition	Value
Input Fuse	internal line	and neutral	T3.15A / 250VAC, slow blow type
Short Circuit Protection (SCP)			continuous, auto-recovery
Over Load Protection (OLP)	% of lout ra	ted (Hiccup)	115% min. / 150% max.
Over Voltage Protection (OVP)	% of Vout nom	inal (Latch off)	115% min. / 135% max.
Isolation Voltage ⁽⁵⁾	tested for 1 minute	I/P to O/P I/P to Case O/P to Case	4kVAC 1.5kVAC 1.5kVAC
Isolation Resistance	500	VDC	100MΩ min.
Insulation Grade			reinforced
Leakage Current	264	VAC	75µA max.
Means of Protection	working voltage 2	50VAC/continuous	2MOPP
Medical Device Classification			built-in power supply
Internal	clear cree	ance page	>8.0mm >8.0mm
No	tes: Note5: For repeat Hi-Pot testing, re	educe the time and/or the test vo	Itage

ENVIRONMENTAL			
Parameter	Cond	ition	Value
	refer to "Dera	ting Graph"	-25°C to +85°C
Operating Temperature Range	full load, 230VAC	enclosed open frame	-25°C to +60°C -25°C to +55°C
Temperature Coefficient			±0.02%/K
Operating Altitude			5000m max.
Operating Humidity	non-cond	densing	5% to 95% RH
Pollution Degree			PD2
High Temperature Operating Life (HTLO)			JEDEC JESD22-A108
Shock			IEC60068-2-27
Vibration			IEC60068-2-6
MTBF	according to MIL-HDBK-	217F, full load, +25°C	790.3 x 10 ³ hours

continued on next page

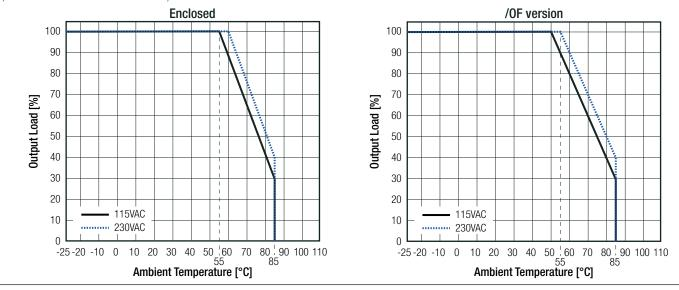
RECC **AC/DC** Converter

Series

RACM100

Specifications (measured @ Ta= 25°C, 250VAC, full load and after warm-up)





SAFETY AND CERTIFICATIONS

Certificate Type (Safety)		t / File Number	Standard
Medical Electric Equipment, General Requirements for Safety and Essential Performance		E314885	CAN/CSA-C22.2 No. 60601-1:14
חוסטוסמו בוסטווס בעטוףווסוו, ספוופומו וופעטוופווופוונא וטו סמופנץ מווט באספוונומו דפווט[11]מוולפ		L314003	ANSI/AAMI ES60601-1:2005 + A2:2010
Medical Electric Equipment, General Requirements for Safety and Essential Performance (CB)		81200102	IEC60601-1:2005 + A1:2012, 3rd Edition
Medical Electric Equipment, General Requirements for Safety and Essential Performance	1	01200102	EN60601-1:2006 +12:2014
Information Technology Equipment - General Requirements for Safety (LVD)	T) // -	700000 001	EN60950-1:2006 + A2:2013
Information Technology Equipment - General Requirements for Safety	100	708008-001	IEC60950-1:2005, 2nd Edition + A2:2013
EAC	RU-	AT.49.09571	TP TC 004/2011 TP TC 004/2011
RoHS2			RoHS-2011/65/EU + AM-2015/863
EMC Compliance (Medical)	C	onditions	Standard / Criterion
Medical electrical equipment - Part 1-2: General requirements for basic safety and essential performance - Collateral standard: Electromagnetic compatibility - Requirements and tests			EN60601-1-2:2015
Industrial, scientific and medical equipment – Radio frequency disturbance characteristics –			EN55011:2009 + A1:2010
Limits and methods of measurement			Class B Conducted, Class A Radiated
Industrial, scientific and medical equipment - Radio frequency disturbance characteritics -			CISPR11:2009 + A1:2010
Limits and methods of measurement			Class B Conducted, Class A Radiated
ESD Electrostatic discharge immunity test	Electrostatic discharge immunity test Air ±15kV; Contact ±8kV		IEC61000-4-2:2008
Radiated, radio-frequency, electromagnetic field immunity test	27	n (80-2700MHz) //m (385MHz) //m (450MHz)	IEC61000-4-3:2006 + A2:2010
Fast Transient and Burst Immunity	AC Po	ower Port: ±2kV	IEC61000-4-4:2012
Surge Immunity	AC Port:	$L-N=\pm 1kV$ L-GND= $\pm 2kV$	IEC61000-4-5:2005
mmunity to conducted disturbances, induced by radio-frequency fields 6Vr.1		6Vr.m.s	IEC61000-4-6:2013
Power Frequency Magnetic Field	50Hz, 30A/m		IEC61000-4-8:2009
Voltage Dips and Interruptions	Dips: >95%; 30%; Interruptions >95%		IEC61000-4-11:2004
Limits of Harmonic Current Emissions			EN61000-3-2:2005 + A2:2009, Class D
Limits of Voltage Fluctuations and Flicker			EN61000-3-3:2013

continued on next page

RECOM AC/DC Converter

RACM100 Series

Specifications (measured @ Ta= 25°C, 250VAC, full load and after warm-up)

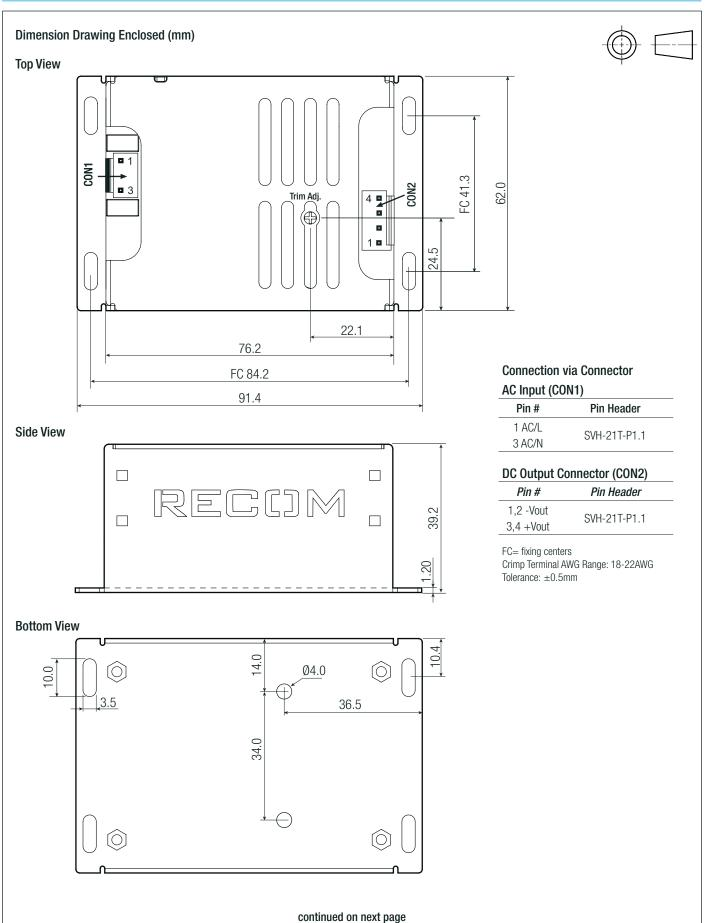
EMC Compliance (Industrial)	Conditions	Standard / Criterion
Limitations on the amount of electromagnetic intererence allowed from digital & electronic devices		47CFR FCC Part 15 Subpart B, Class B
Methods of Measurement of Radio-Noise Emissions from Low-Voltage Electrical and Electronic Equipment in the Range of 9 kHz to 40 GHz		ANSI C63.4:2014
Electromagnetic compatibility of multimedia equipment – Emission Requirements		EN55032:2015+AC:2013, Class B
Information technology equipment - Immunity characteristics - Limits and methods of measurement		EN55024:2010+A1:2015
ESD Electrostatic discharge immunity test	Air ±8kV; Contact ±6kV	IEC61000-4-2:2008, Criteria A
Radiated, radio-frequency, electromagnetic field immunity test	3V/m (80-1000MHz) 20V/m (80-1000MHz) 3V/m (1-2.5GHz) 10V/m (1-2.5GHz	IEC61000-4-3:2006 + A2:2010, Criteria A
Fast Transient and Burst Immunity	DC Port: ±2kV	IEC61000-4-4:2012, Criteria A
Surge Immunity	DC Port: ±1kV	IEC61000-4-5:2014, Criteria A
Immunity to conducted disturbances, induced by radio-frequency fields	DC Power Port 3V + 20V	IEC61000-4-6:2013, Criteria A
Power Frequency Magnetic Field	50Hz/60Hz 1A/m 50Hz/60Hz 10A/m	IEC61000-4-8:2009, Criteria A
Voltage Dips and Interruptions	Dips: >95%; 60%; 30% Interruptions >95%	IEC61000-4-11:2004, Criteria A IEC61000-4-11:2004, Criteria B
Limits of Harmonic Current Emissions		EN61000-3-2:2014, Class D
Limits of Voltage Fluctuations and Flicker		EN61000-3-3:2013

DIMENSION and PHYSICAL CHARACTERISTICS			
Parameter	Туре	Value	
Material	enclosed	aluminum	
	enclsoded	91.4 x 62.0 x 39.2mm	
Dimension (LxWxH)	open frame	76.2 x 50.8 x 32.0mm	
Waight	enclosed	210g	
Weight	open frame	150g	



RACM100 Series

Specifications (measured @ Ta= 25°C, 250VAC, full load and after warm-up)



www.recom-power.com

REV.: 12/2022

RECOM AC/DC Converter

Specifications (measured @ Ta= 25°C, 250VAC, full load and after warm-up)

RACM100 Series

Connection via Connector

DC Output Connector (CON2)

Crimp Terminal AWG Range: 18-22AWG

Pin Header

SVH-21T-P1.1

Pin Header

SVH-21T-P1.1

AC Input (CON1)

Pin #

1 AC/L

3 AC/N

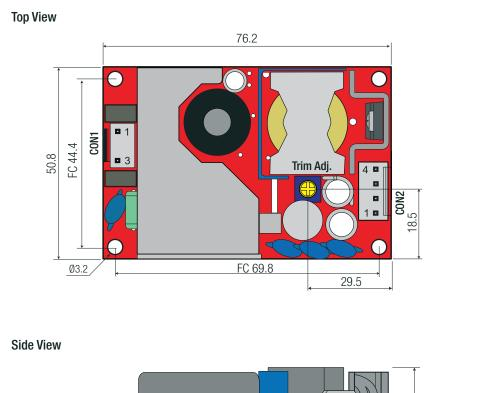
Pin # 1,2 -Vout

3,4 +Vout

FC= fixing centers

Tolerance: ±0.5mm





29.5
2.5

PACKAGING INFORMATION			
Parameter	Ту	pe	Value
	oordboord boy	enclosed case	418.0 x 258.0 x 105.0mm
Packaging Dimension (LxWxH)	cardboard box	open frame	494.0 x 250.0 x 95.0mm
Declasing Questity	enclos	ed case	10pcs
Packaging Quantity	open	frame	25pcs
Storage Temperature Range			-40°C to +85°C
Storage Humidity	non-coi	ndensing	5% to 95% RH

The product information and specifications may be subject to changes even without prior written notice. The product has been designed for various applications; its suitability lies in the responsibility of each customer. The products are not authorized for use in safety-critical applications without RECOM's explicit written consent. A safety-critical application is an application where a failure may reasonably be expected to endanger or cause loss of life, inflict bodily harm or damage property. The applicant shall indemnify and hold harmless RECOM, its affiliated companies and its representatives against any damage claims in connection with the unauthorized use of RECOM products in such safety-critical applications.